LM380 Audio Power Amplifier

General Description

The LM380 is a power audio amplifier for consumer application. In order to hold system cost to a minimum, gain is internally fixed at 34 dB. A unique input stage allows inputs to be ground referenced. The output is automatically self centering to one half the supply voltage.

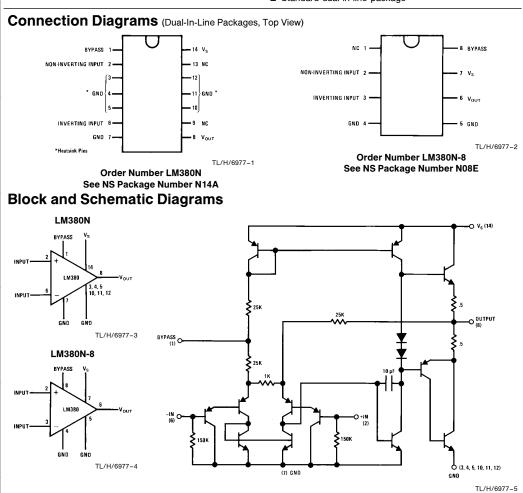
The output is short circuit proof with internal thermal limiting. The package outline is standard dual-in-line. A copper lead frame is used with the center three pins on either side comprising a heat sink. This makes the device easy to use in standard p-c layout.

Uses include simple phonograph amplifiers, intercoms, line drivers, teaching machine outputs, alarms, ultrasonic drivers, TV sound systems, AM-FM radio, small servo drivers, power converters, etc.

A selected part for more power on higher supply voltages is available as the LM384. For more information see AN-69.

Features

- Wide supply voltage range
- Low quiescent power drain
- Voltage gain fixed at 50
- High peak current capability
- Input referenced to GND
- High input impedance
- Low distortion
- Quiescent output voltage is at one-half of the supply voltage
- Standard dual-in-line package



Absolute Maximum Ratings

If Military/Aerospace specified devices are required, please contact the National Semiconductor Sales Office/Distributors for availability and specifications.

 Supply Voltage
 22V

 Peak Current
 1.3A

 Package Dissipation 14-Pin DIP (Notes 6 and 7)
 8.3W

 Package Dissipation 8-Pin DIP (Notes 6 and 7)
 1.67W

 Input Voltage
 ±0.5V

 Storage Temperature
 -65°C to +150°C

0°C to +70°C
+150°C
+260°C
30°C/W
37°C/W
79°C/W
107°C/W

Electrical Characteristics (Note 1)

Symbol	Parameter	Conditions	Min	Тур	Max	Units
P _{OUT(RMS)}	Output Power	$R_L = 8\Omega$, THD = 3% (Notes 3, 4)	2.5			W
A _V	Gain		40	50	60	V/V
V _{OUT}	Output Voltage Swing	$R_L = 8\Omega$		14		V _{p-p}
Z _{IN}	Input Resistance			150k		Ω
THD	Total Harmonic Distortion	(Notes 4, 5)		0.2		%
PSRR	Power Supply Rejection Ratio	(Note 2)		38		dB
V _S	Supply Voltage		10		22	V
BW	Bandwidth	$P_{OUT} = 2W, R_L = 8\Omega$		100k		Hz
IQ	Quiescent Supply Current			7	25	mA
V _{OUTQ}	Quiescent Output Voltage		8	9.0	10	V
I _{BIAS}	Bias Current	Inputs Floating		100		nA
I _{SC}	Short Circuit Current			1.3		Α

Note 1: V_S = 18V and T_A = 25°C unless otherwise specified.

Note 2: Rejection ratio referred to the output with $C_{BYPASS} = 5 \mu F$.

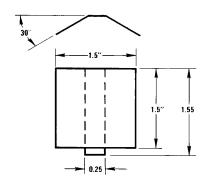
Note 3: With device Pins 3, 4, 5, 10, 11, 12 soldered into a 1/16" epoxy glass board with 2 ounce copper foil with a minimum surface of 6 square inches.

Note 4: $C_{BYPASS} = 0.47 \mu fd$ on Pin 1.

Note 5: The maximum junction temperature of the LM380 is 150°C.

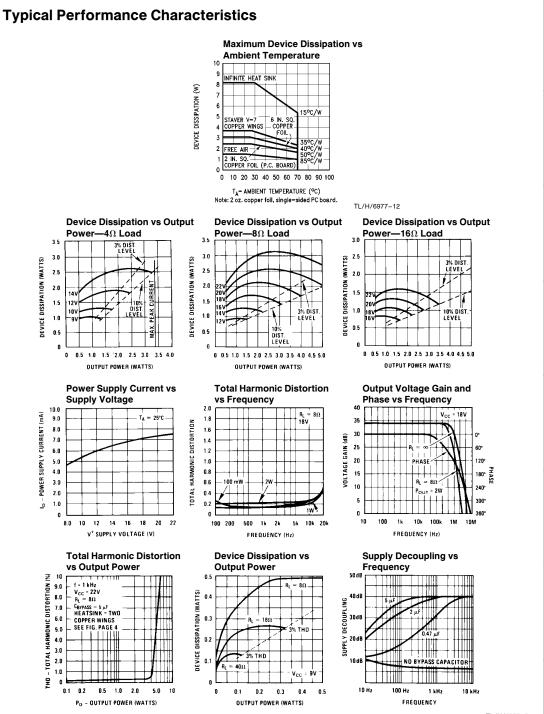
Note 6: The package is to be derated at 15°C/W junction to heat sink pins for 14-pin pkg; 75°C/W for 8-pin.

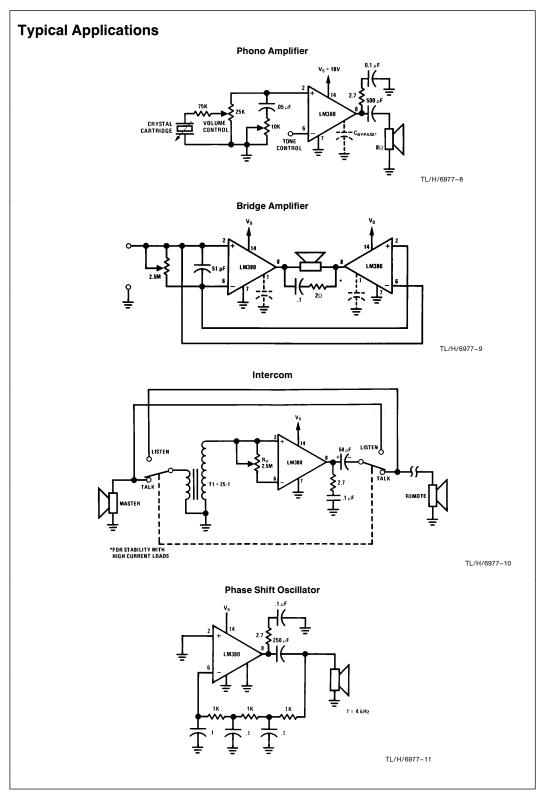
Heat Sink Dimensions

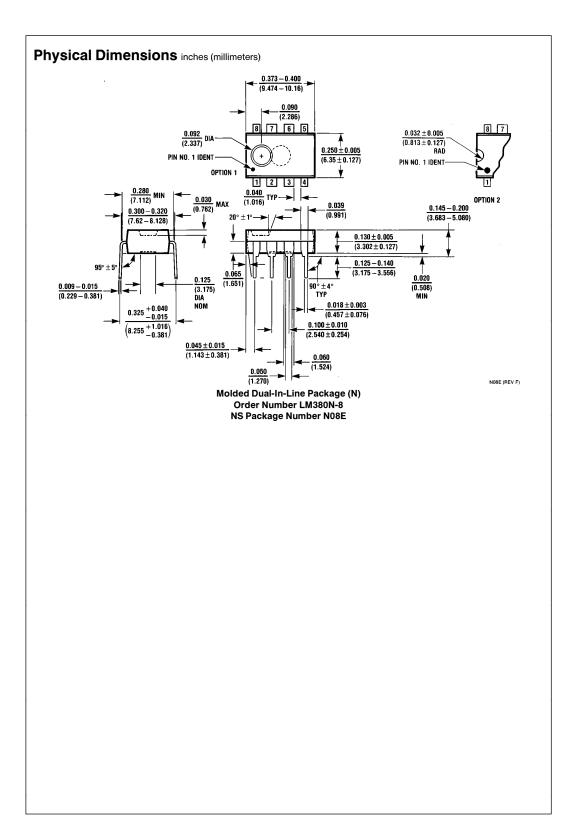


Staver Heat Sink #V-7 Staver Company 41 Saxon Ave. P.O. Drawer H Bayshore, NY 11706 Tel: (516) 666-8000 Copper Wings 2 Required Soldered to Pins 3, 4, 5, 10, 11, 12 Thickness 0.04 Inches

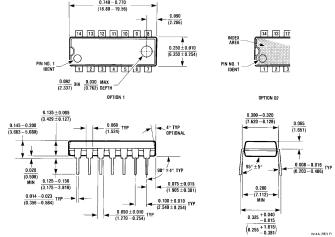
TL/H/6977-6







Physical Dimensions inches (millimeters) (Continued)



Molded Dual-In-Line Package (N) Order Number LM380N NS Package Number N14A

LIFE SUPPORT POLICY

NATIONAL'S PRODUCTS ARE NOT AUTHORIZED FOR USE AS CRITICAL COMPONENTS IN LIFE SUPPORT DEVICES OR SYSTEMS WITHOUT THE EXPRESS WRITTEN APPROVAL OF THE PRESIDENT OF NATIONAL SEMICONDUCTOR CORPORATION. As used herein:

- Life support devices or systems are devices or systems which, (a) are intended for surgical implant into the body, or (b) support or sustain life, and whose failure to perform, when properly used in accordance with instructions for use provided in the labeling, can be reasonably expected to result in a significant injury to the user.
- A critical component is any component of a life support device or system whose failure to perform can be reasonably expected to cause the failure of the life support device or system, or to affect its safety or effectiveness.



National Semiconductor Corporation 1111 West Bardin Road Arlington, TX 76017 Tel: 1(800) 272-9959 Fax: 1(800) 737-7018 National Semiconductor Europe

Fax: (+49) 0-180-530 85 86
Email: cnjwge@tevm2.nsc.com
Deutsch Tel: (+49) 0-180-530 85 85
English Tel: (+49) 0-180-532 78 32
Français Tel: (+49) 0-180-532 93 58
Italiano Tel: (+49) 0-180-534 16 80

National Semiconductor Hong Kong Ltd. 13th Floor, Straight Block, Ocean Centre, 5 Canton Rd. Tsimshatsui, Kowloon Hong Kong Tel: (852) 2737-1600 Fax: (852) 2736-9960 National Semiconductor Japan Ltd. Tel: 81-043-299-2309 Fax: 81-043-299-2408